
# 



# November 2022 Bathroom Accessories

## TOWEL RAILS & BATHROOM ACCESSORIES



#### Hedgerow

- 1. Towel rail 16", 24" or 32" (406, 610 and 813mm) long x 6"H (152mm)
- 2. Toilet roll holder  $11^{1/2}$ "W x 5"H (292 x 127mm)
- 3. Coat hook 41/2"W x 5"H (114 x 127mm
- 4. Soap dish 63/4"W x 5"H (171 x 127mm)

#### Willow

- 5. Towel rail 16", 24" or 32" (406, 610 and 813mm)  $\log x \frac{51}{2}$ "H (140mm)
- 6. Toilet roll holder 8  $3/_{4}$  "W x  $51/_{2}$  "H (222 x 140mm)
- 7. Coat hook 3"W x 5"H (76 x 127mm) 8. Soap dish 41/2"W x 51/2"H (114 x 140mm)

The designs shown here are the original designs of Martin Pierce and are protected by copyright© 1993-2022 These designs are part of the trade mark and trade dress of Martin Pierce and Martin Pierce Hardware. Please respect our designs . Thank you.

141

www.martinpierce.com

info@martinpierce.com

Tel: 323 939 5929

# TOWEL RAILS & BATHROOM ACCESSORIES



#### Morphic

- 1. Toilet roll holder 9"W x 7"H (229 x 178mm)
- 2. Towel rail 16", 24" or 32" (406, 610 and 813mm) long x 7"H (178mm)
- 3. Coat Hook  $3^{\text{W}} \times 2^{1/4}$  "H (76 x 57mm)
- 4. Soap dish  $-7"W \times 3^{3/4}"H (178 \times 95mm)$

#### Ergo

- 5. Soap dish  $4\frac{1}{2}$ "W x 5"H (114 x 108 x 127mm)
- 6. Towel rail 16", 24" or 32" (406, 610 and 813mm) long x 31/4"H (78mm)
- 7. Toilet roll holder  $10^{3}/_{4}$ "W x  $3^{1}/_{4}$ "H (273 x 83mm)

The designs shown here are the original designs of Martin Pierce and are protected by copyright© 1993-2022 These designs are part of the trade mark and trade dress of Martin Pierce and Martin Pierce Hardware. Please respect our designs .Thank

www.martinpierce.com

info@martinpierce.com

Tel: 323 939 5929

## TOWEL RAILS AND BATHROOM ACCESSORIES

#### CALL FOR QUANTITY CONTRACT PRICING

			CONTRACT	TRICING
			Product Code	Retail Price (\$)
E.F	HEDGEROW TOWEL RAIL Rail lengths 16", 24" and 32 Left bracket 8 ½"W x 3 ¾" Right Bracket 6 ¾"W x 3 ¾ Add 8" (203mm) for overall Call for custom sizes			
	16":	Bronze - Polished, Light Antique, Dark Antique	TOWEL210B	800
	24":	Bronze - Polished, Light Antique, Dark Antique	TOWEL224B	840
	32":	Bronze - Polished, Light Antique, Dark Antique	TOWEL232B	880
	Hedgerow Toilet Roll H 11 <sup>1</sup> / <sub>2</sub> "W x 3 <sup>1</sup> / <sub>4</sub> "D x 5"H (29			
	Left":	Bronze - Polished, Light Antique, Dark Antique	TLTHEDLB	480
	Right":	Bronze - Polished, Light Antique, Dark Antique	TLTHEDRB	480
×	Hedgerow Soap Dish 6 ¾"W x 4"D x 5"H (171 x )	102 x 127mm)		
U		Bronze - Polished, Light Antique, Dark Antique	SP1001B	525
*		" (406, 610 and 813mm) V x 3"D x 5 <sup>1</sup> /2"H (76 x 76 x 140mm) length to include bracket width		
	16":	Bronze - Polished, Light Antique, Dark Antique	TOWEL116B	700
	24":	Bronze - Polished, Light Antique, Dark Antique	TOWEL124B	740
	32":	Bronze - Polished, Light Antique, Dark Antique	TOWEL132B	780
	WILLOW TOILET ROLL HOL 8 <sup>3</sup> 4"W x 3 <sup>1</sup> 4"D x 5 <sup>1</sup> 2"H (2			
	Left":	Bronze - Polished, Light Antique, Dark Antique	TLTWOWLB	425
	Right":	Bronze - Polished, Light Antique, Dark Antique	TLTWOWRB	425

Ordering information is given at the end of this document including patina color codes and the finishes of strike and face plates. When ordering please specify backset, thickness of door and whether door is left or right handed.

# TOWEL RAILS & BATHROOM ACCESSORIES

#### CALL FOR QUANTITY CONTRACT PRICING

			Product Code	Retail Price (\$)
	<b>Могрніс Soap Dish</b> 7"W x 3 <sup>1</sup> /2"D x 3 <sup>3</sup> /4"H (178 :	x 89 x 95mm)		
		Bronze - Polished, Light Antique, Dark Antique Stainless Steel - Brushed, Polished	SP133B SP133S	480 540
X	Ergo Soap Dish 4 <sup>1</sup> / <sub>2</sub> "W x 4 <sup>1</sup> / <sub>4</sub> "D x 5"H (114 )	x 108 x 127mm)		
		Bronze - Polished, Light Antique, Dark Antique Stainless Steel - Brushed, Polished	SP419B SP419S	480 540
		" (406, 610 and 813mm). ' x 4"D x 3¼"H (102 x 102 x 83mm) ngth to include bracket width		
	16":	Bronze - Polished, Light Antique, Dark Antique Stainless Steel - Brushed, Polished	TOWEL526B TOWEL526S	800 900
	24":	Bronze - Polished, Light Antique, Dark Antique Stainless Steel - Brushed, Polished	TOWEL802B TOWEL802S	840 940
	32":	Bronze - Polished, Light Antique, Dark Antique Stainless Steel - Brushed, Polished	TOWEL899B TOWEL899R	880 980
	<b>ERGO TOILET ROLL HOLDER</b> 10 <sup>3</sup> /4"W x 4"D x 3 <sup>1</sup> /4"H (273			
		Bronze - Polished, Light Antique, Dark Antique Stainless Steel - Brushed, Polished	TLTERGOB TLTERGOS	480 540
	Неддегоw Соат Ноок 4 <sup>1</sup> / <sub>2</sub> "W x 2"D x 5"H (114 x 5	1 x 127mm)		
1		Bronze - Polished, Light Antique, Dark Antique	COATHEDB	220
*	WILLOW COAT HOOK 3"W x 2"D x 5"H (76 x 51 x 1	 127mm)		
		Bronze - Polished, Light Antique, Dark Antique	COATWOWB	200
	WILLOW SOAP DISH 4 <sup>1</sup> / <sub>2</sub> "W x 4"D x 5 <sup>1</sup> / <sub>2</sub> "H (114 )	x 102 x 140mm)		
		Bronze - Polished, Light Antique, Dark Antique	SP250B	425

Ordering information is given at the end of this document including patina color codes and the finishes of strike and face plates. When ordering please specify backset, thickness of door and whether door is left or right handed.

# TOWEL RAILS AND BATHROOM ACCESSORIES

### Call for quantity contract pricing

		Product Code	Retail Price (\$)
8&	<b>MORPHIC TOWEL RAIL</b> Rail lengths 16", 24" and 32" (406, 610 and 813mm). Left and right brackets 2 <sup>3</sup> / <sub>4</sub> "W x 3 <sup>1</sup> / <sub>2</sub> "D x 7"H (70 x 89 x 178mm) Add 3" (76mm) for overall length to include bracket width Call for custom sizes		
0	16": Bronze - Polished, Light Antique, Dark Antique   Stainless Steel - Brushed, Polished	TOWEL125B TOWEL125S	800 900
	24": Bronze - Polished, Light Antique, Dark Antique Stainless Steel - Brushed, Polished	TOWEL987B TOWEL987S	840 940
	32": Bronze - Polished, Light Antique, Dark Antique Stainless Steel - Brushed, Polished	TOWEL321B TOWEL321R	880 980
	<b>Мокрніс Тоіlet Roll Holder</b> 9"W x 3 <sup>1</sup> / <sub>2</sub> "D x 7"H (229 x 89 x 178mm)		
	Bronze - Polished, Light Antique, Dark Antique Stainless Steel - Brushed, Polished	TLTMORB TLTMORS	480 540
	<b>Мокрніс Солт Ноок</b> 3"W x 1"D x 2 ¼"H (76 x 25 x 57mm)		
	Bronze - Polished, Light Antique, Dark Antique Stainless Steel - Brushed, Polished	COATMOR1B COATMOR1S	120 140

Ordering information is given at the end of this document including patina color codes and the finishes of strike and face plates. When ordering please specify backset, thickness of door and whether door is left or right handed.

# TTTTT

# FINISHES

# ORDERING

# WARRANTY

# SAFETY

# November 2022


# FINISHES

Some of our pieces are available in two categories of finish, corresponding to two different pricing bands. Our Morphic and Ergo pieces, as well as some sconces, are also available in stainless steel. Examples of each finish are shown here as accurately as the printing process will allow.

The color and metal of the strike and face plates is determined by the lock and latch manufacturer. We have selected the most appropriate strike plate finish to compliment our own finishes and this is shown alongside.

### Hot Patína Bronze (Price category R)


These finishes are hot patinas that react uniquely with each bronze piece so that no two items will be the same. The colors will change over time in a manner determined by the local environmental conditions. To help prolong the life of the patina the pieces are finished with a clear lacquer which may slow the color change but not stop it.



# FINISHES

# Oil Rubbed Bronze (Price category B)

This is a hand rubbed oil finish which will change over time allowing each piece to develop its own unique patina.



# Stainless Steel - Morphic and Ergo only (Price category S)

We offer 2 finishes polished-beaded and brushed. Through out the Ergo section of the catalogue you will see the polished- beaded finish. These pieces have both shinny and frosted or beaded areas, we typically frost the scoops and channels of an Ergo piece and leave the raised areas shinny and we make this artistic call. We also have a new brushed steel finish which you will see on all of our Morphic pieces.



# HOW TO ORDER

With the many options offered by our range and the variety of possible door configurations it is important to identify precisely the pieces you wish to order. Please read the following notes in conjunction with the example order form on page 174.

# Product Code

Three codes are shown against each item in the price list, ending in a letter denoting category of finish. Select the code which covers the category of finish you require as shown on the previous two pages.

e.g. PLS369B for a Willow passage way set in oil rubbed bronze

# Fínísh Code

Chose a specific finish from within the category indicated by the product code. Again these are shown on the previous two pages. Note that we cannot process the order if the product and finish codes do not match.

e.g. LA

# Door Thickness

It is important that we know the thickness of the door as this determines the length of the spindle and screws supplied with your order. We cater for industry standards of  $1\frac{3}{8}$ ",  $1\frac{3}{4}$ " and 2". If your door is not one of these standards then you will need to obtain a custom quote from our representative in your area.

## Door Backset

The backset is the distance between the edge of the door and the center of the lever, Knob or lock as described opposite. This dimension is critical in determining the lock or latch we include with your order.

The standard backsets offered by the lock manufacturers we include with our trim are typically  $2\frac{3}{8}$ ",  $2\frac{3}{4}$ " and 3". However it is possible to order locks with greater backsets of upto 5" and even 6" but in this event you will need to contact our representative in your area for a custom quote.

# Door Handing and Swing

Any door can be described quite correctly as either right handed or left handed depending on which side of it one is facing. It will also swing inwards or outwards. Many of our pieces come in right and left hand versions, use interior and exterior elements and take locks with latches for either inward or outward swings. Not surprisingly, therefore, opportunities for ordering errors abound so please use the guidelines below!

Take your viewpoint from the outside of the door. Eg. outside the bathroom door or outside the entry way door.

A right hand door has the hinges on the right, a left hand door has the hinges on the left. A door that swings away from you is considered normal, one that swings towards you is called a Reverse Bevel.

If you are ordering a number of identical pieces use multiple order lines if they have different handing and/or swing descriptions.

Even if you are ordering for a door that has no lock or latch i.e. a dummy trim, we still need to know the handing of the door to determine whether we send you a right lever and back plate or left lever and back plate.

The diagram opposite illustrates the handing and swing terminology.

### Pricing

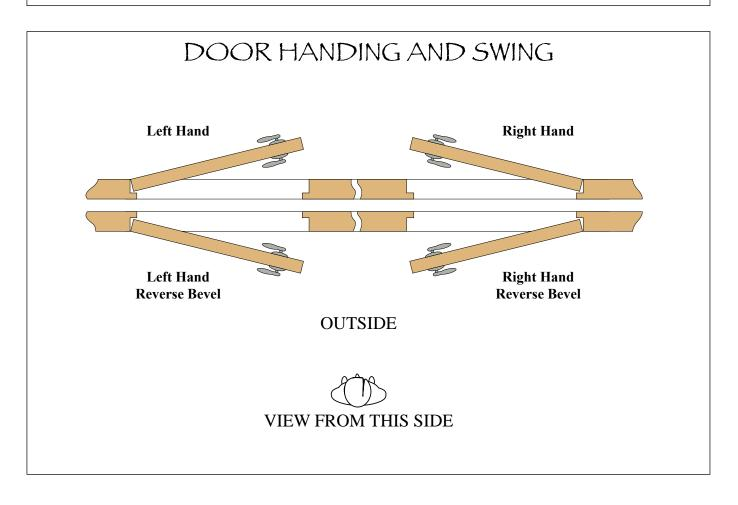
Our prices do not include freight charges, handling charges or the cost of insuring the product during transportation to you. We reserve the right to change our prices.

# Where to Order

Please call us for a supplier in your area.

#### LOCK OPTIONS AND AVAILABLE BACKSETS **Tubular Latch Privacy Mortise Enry Way Mortise Lock** Lock and Latch Cylinder Port Turn Piece Hub Available backsets: 2<sup>3</sup>/<sub>8</sub>", 3", 4" or 5<sup>1</sup>/<sub>8</sub>" Lever or Knob **Tubular Deadbolt** Hub Thumb Latch Hub Available backsets: 2 1/2" or 2 3/4" Available backsets: Available backsets: 2<sup>3</sup>/<sub>8</sub>", 3", 4" or 5<sup>1</sup>/<sub>8</sub>" 2<sup>1</sup>/<sub>2</sub>", 2<sup>3</sup>/<sub>4</sub>", 3<sup>3</sup>/<sub>4</sub>", 5" or 6"

When ordering you will also need to specify thickness of door and handing.



www.martinpierce.com

### SAMPLE ORDER FORM

Purchase Orde	r No.:	345				Order D	ate:	Janu	ary 2022
23	1 Pine	hitects Close # D. es, CA 90016							
101.	23 345 acy Fa	45 4536 Tel: 310 567 4567 Fawn Contact:							
Product code	Finish code	Style	Door hand	Reverse bevel	Backset - 2 <sup>3</sup> / <sub>8</sub> ", 2 <sup>3</sup> / <sub>4</sub> " or 3"	Door thickness 1 <sup>3</sup> / <sub>8</sub> ", 1 <sup>3</sup> / <sub>4</sub> " or 2"	Qty	Unit price (\$)	Line total (\$)
PLS369B	LA	Willow	Left Right		2 <sup>3</sup> / <sub>4</sub> "	2"	2	980	1,960
PLS369B	LA	Willow	Left Right M	<b>'</b>	2 <sup>3</sup> / <sub>4</sub> "	2"	3	980	2,940
			Left Right						

Product code	code	Style	hand	bevel	2 <sup>3</sup> / <sub>8</sub> ", 2 <sup>3</sup> / <sub>4</sub> " or 3"	1 <sup>3</sup> / <sub>8</sub> ", 1 <sup>3</sup> / <sub>4</sub> " or 2"	Qty	(\$)	(\$)
PLS369B	LA	Willow	☑ Left Right 🗋		2 <sup>3</sup> / <sub>4</sub> "	2"	2	980	1,960
PLS369B	LA	Willow	🗋 Left Right 📝	<b>Ľ</b>	2 <sup>3</sup> / <sub>4</sub> "	2"	3	980	2,940
			Left Right						
			Left Right						
			Left Right						
			Left Right						
			Left Right						
			Left Right						
			Left Right						
			Left Right						
			Left Right						
			Left Right						
			Left Right						
			Left Right						
			Left Right						
			Left Right						
			Left Right						
			Left Right						
									Grand total

All prices are EX-WORKS Martin Pierce Hardware's location in Los Angeles and do not include California sales tax or any local state taxes that may apply.

# PRODUCT CARE

# Warranty for Door Hardware

Martin Pierce Hardware stands behind all of its bronze and stainless steel products with a lifetime guarantee on materials and workmanship. Internal mechanisms including locks, latches, fasteners supplied by Martin Pierce Hardware but manufactured by others are guaranteed for one year from the date of purchase. Finishes are not covered by this warranty, please refer to care instructions below for useful notes on cleaning bronze and steel

Martin Pierce Hardware will not assume liability for any labor charges regarding the removal or reinstallation of its products; nor will we cover any freight, postage, or handling expense related to the product. Damages caused by accident, misuse, abuse, or improper installation are not covered by this warranty

# Care and Cleaning

Bronze and steel are both naturally weather resistant requiring little maintenance and are simple to care for. Our castings are made with 85% recycled metal and are made in the USA right here in Los Angeles. Our stainless steel products are available in 304 stainless steel which has excellent corrosion resistance and upon request, in 316 stainless steel which is ideal for coastal areas as it is more resistant to corrosion from salt.

Bronze is an alloy made from copper, manganese and silicon and it will oxidize over time as it ages. Each piece will oxidize in its own way thereby creating a unique piece. The sun, wind, air, sea air and even the oils in your hand will all play their part in the way our hardware changes over time. These effects are naturally occurring and add character and maturity to each piece.

Cleaning all surfaces with a mild soap, water, and a non-abrasive cloth will help the hardware age gracefully. We recommend against the use of any cleaning agents that contain abrasives or chemicals as these may discolor or corrode the piece.

Our brushed stainless steel castings can be cleaned with a lint free or microfiber cloth and a stainless steel cleaner that should be applied in the same direction as the grain of the brushed surface. For polished surfaces the cleaner should be applied in a circular non directional pattern.

# Individuality - Truly Hand-Crafted

Our hardware is made to order and each piece is "chased" or "cleaned" by hand, as a result no two pieces are identical. This individuality makes each piece a truly unique work of art. Please read our chapter "The Process" to learn more about how we make our hardware by hand.

# Fíníshes, hot and cold patínas

Our hardware is available in a limited number of finishes which include some cold and hot patinas. All of these finishes will change over time giving each piece it's own unique patina. There is no lacquer, cleaner or wax that can stop this natural process.



Martín Pierce Hardware Inc. 5433 W.Washington Blvd, Los Angeles, CA 90016 Tel: 323 939 5929 and 800 619 1521 Email: info@martínpierce.com www.martínpierce.com