# 



November 2022 HEDGEROW






Hedgerow Passage Way Lever & Back Plate

www.martinpierce.com

info@martinpierce.com



Hedgerow Single Cylinder Thumb Piece & Entry Way Lock Set - Exterior



Hedgerow Single Cylinder Turn Piece & Entry Way Lock Set - Interior

www.martinpierce.com

info@martinpierce.com

Tel: 323 939 5929



Hedgerow Passage Way Knob on Rose



Hedgerow Heroic Door Pulls

info@martinpierce.com

## HEDGEROW DOOR HARDWARE



- 1. Entry Way Single Cylinder Thumb Piece & Pull (right shown) on  $2\,3/4"W \times 19\,1/2"H$  (70  $\times 495 mm$ ) Back Plate Exterior
- 2. Entry Way Single Cylinder Lever (right shown) & Turn Piece on  $2^{3}/_{4}$ "W x 11  $^{1}/_{4}$ "H (70 x 286mm) Back Plate Interior
- 3. Entry Way Multi Point Single Profile Cylinder Lever (left shown) on  $2\frac{1}{8}$ "W x 10 $\frac{3}{4}$ "H (54 x 273mm) Back Plate Exterior
- 4. Entry Way Multí Point Single Profile Cylinder Turn Piece Lever on  $21/_8$ "W x 10  $3/_4$ "H (54 x 273mm) Back Plate Interior
- 5. Passage Way Lever (left shown) on 3"W x 7"H (76 x 178mm) Back Plate
- 6. Passage Way Lever (left shown) Top View
- 7. Single Cylinder Turn Piece on  $3^{1/4}$ "Dia. (83mm) Rose
- 8. Single Cylinder Turn Piece Side View
- 9. Passage Way Knob on 3<sup>1</sup>/<sub>4</sub>"Día. (83mm) Rose
- 10. Single or Double Cylinder Lock with  $3\,^1\!/_4$  "Dia. (83mm) Rose

The designs shown here are the original designs of Martin Pierce and are protected by copyright© 1993-2022 These designs are part of the trade mark and trade dress of Martin Pierce and Martin Pierce Hardware. Please respect our designs. Thank you

Z

## HEDGEROW DOOR AND CABINET PULLS



- 4. Branch Cabinet Pull 5"W x  $\frac{3}{4}$ "H (127 x 19mm)
- m) 5. Half Round Cabinet Pull -13/4"W x 13/4"H (44 x 44mm)
- 3. Tree Door or Cabinet Pull (right shown)  $2\frac{3}{4}$ "W x  $8\frac{1}{2}$ "H (70 x 51 x 216mm)
- 6. Round Cabinet Pull 1<sup>3</sup>/<sub>4</sub>"Dia. (44mm)

The designs shown here are the original designs of Martín Pierce and are protected by copyright© 1993-2022 These designs are part of the trade mark and trade dress of Martín Pierce and Martín Pierce Hardware. Please respect our designs. Thank you

ww.martinpierce.com

info@martinpierce.com

Tel: 323 939 5929

CALL FOR QUANTITY CONTRACT PRICING

| ENTRY WAY DOOF | CONTRAC  |                 |                      |
|----------------|--|-----------------|----------------------|
|                |  | Product<br>Code | Retail<br>Price (\$) |
|                | <ul> <li>SINGLE CYLINDER THUMB PIECE ENTRY WAY LOCK SET</li> <li>Exterior Side <ul> <li>Back Plate 2 <sup>3</sup>/<sub>4</sub>"W x <sup>3</sup>/<sub>8</sub>"D x 19 <sup>1</sup>/<sub>2</sub>"H (70 x 10 x 495mm)</li> <li>Left or Right Door Pull 2 <sup>3</sup>/<sub>4</sub>"W x 2 <sup>1</sup>/<sub>4</sub>"D x 8 <sup>1</sup>/<sub>2</sub>"H (70 x 57 x 216mm)</li> </ul> </li> <li>Interior Side <ul> <li>Back Plate 2 <sup>3</sup>/<sub>4</sub>"W x <sup>3</sup>/<sub>8</sub>"D x 19 <sup>1</sup>/<sub>2</sub>"H (70 x 10 x 495mm)</li> <li>Left or Right Door Pull 2 <sup>3</sup>/<sub>4</sub>"W x 2 <sup>1</sup>/<sub>4</sub>"D x 8 <sup>1</sup>/<sub>2</sub>"H (70 x 57 x 216mm)</li> </ul> </li> <li>Incervices Included <ul> <li>Includes Keyed Cylinder but not mortise lock</li> <li>We recommend Accurate Mortise Lock. Please call for current price</li> <li>Cylinder cover available upon request and at no charge if ordered with trim.</li> </ul> </li> </ul> |                 |                      |
| the same       | Bronze - Polished, Light Antique, Dark Antique   | ETS132B         | 2,457                |
|                | SINGLE CYLINDER THUMB PIECE & LEVER ENTRY WAY LOCK SET<br>Exterior Side<br>Back Plate $2\frac{3}{4}$ "W x $\frac{3}{8}$ "D x $19\frac{1}{2}$ "H (70 x 10 x 495mm)<br>Left or Right Door Pull $2\frac{3}{4}$ "W x $2\frac{1}{4}$ "D x $8\frac{1}{2}$ "H (70 x 57 x 216mm)<br>Interior Side<br>Back Plate $2\frac{3}{4}$ "W x $\frac{3}{8}$ "D x 11 $\frac{1}{4}$ "H (70 x 10 x 286mm)<br>Left or Right Lever 5"W x $2\frac{1}{2}$ "D x $2\frac{1}{2}$ "H (127 x 64 x 64mm)<br>Medallion 1 $\frac{1}{2}$ "Dia. x $\frac{1}{4}$ "D (38 x 6mm)<br>Locks Included<br>Includes Keyed Cylinder but not mortise lock<br>We recommend Accurate Mortise Lock. Please call for current price<br>Cylinder cover available upon request and at no charge if ordered with trim.  |                 |                      |
|                | Bronze - Polished, Light Antique, Dark Antique   | ETLS125B        | 2,043                |
|                | SINGLE CYLINDER LEVER ENTRY WAY LOCK SETExterior SideBack Plate 2 $\frac{3}{4}$ "W x $\frac{3}{8}$ "D x 11 $\frac{1}{4}$ "H (70 x 10 x 286mm)Left or Right Lever 5"W x 2 $\frac{1}{2}$ "D x 2 $\frac{1}{2}$ "H (127 x 64 x 64mm)Interior SideBack Plate 2 $\frac{3}{4}$ "W x $\frac{3}{8}$ "D x 11 $\frac{1}{4}$ "H (70 x 10 x 286mm)Left or Right Lever 5"W x 2 $\frac{1}{2}$ "D x 2 $\frac{1}{2}$ "H (127 x 64 x 64mm)Turn Piece $\frac{3}{4}$ "W x 1 $\frac{3}{4}$ "D x 1 $\frac{1}{2}$ "H (19 x 44 x 38mm)Locks IncludedIncludes Keyed Cylinder but not mortise lockWe recommend Accurate Mortise Lock. Please call for current priceCylinder cover available upon request and at no charge if ordered with trim.  |                 |                      |
|                |  |                 |                      |

### CALL FOR QUANTITY CONTRACT PRICING

## ENTRY WAY DOOR HARDWARE

Product Retail Code Price (\$) SINGLE CYLINDER KNOB ENTRY WAY LOCK SET **Exterior Side** Back Plate 2 <sup>3</sup>/<sub>4</sub>"W x <sup>3</sup>/<sub>8</sub>"D x 11 <sup>1</sup>/<sub>4</sub>"H (70 x 10 x 286mm) Knob 2 <sup>1</sup>/<sub>2</sub>"Dia. x 2 <sup>1</sup>/<sub>2</sub>"D (64 x 64mm) **Interior Side** Back Plate 2 <sup>3</sup>/<sub>4</sub>"W x <sup>3</sup>/<sub>8</sub>"D x 11 <sup>1</sup>/<sub>4</sub>"H (70 x 10 x 286mm) Knob 2 <sup>1</sup>/<sub>2</sub>"Dia. x 2 <sup>1</sup>/<sub>2</sub>"D (64 x 64mm) Locks Included Includes Keyed Cylinder but not mortise lock We recommend Accurate Mortise Lock. Please call for current price Cylinder cover available upon request and at no charge if ordered with trim. EKS126B Bronze - Polished, Light Antique, Dark Antique 1,219 MULTI POINT SINGLE PROFILE CYLINDER LEVER ENTRY WAY LOCK SET Exterior Side Back Plate 2 <sup>1</sup>/<sub>8</sub>"W x <sup>3</sup>/<sub>8</sub>"D x 10 <sup>3</sup>/<sub>4</sub>"H (54 x 10 x 273mm) Left or Right Lever 5"W x 2 <sup>1</sup>/<sub>2</sub>"D x 2 <sup>1</sup>/<sub>2</sub>"H (127 x 64 x 64mm) Interior Side Back Plate 2 <sup>1</sup>/<sub>8</sub>"W x <sup>3</sup>/<sub>8</sub>"D x 10 <sup>3</sup>/<sub>4</sub>"H (54 x 10 x 273mm) Left or Right Lever 5"W x 2 <sup>1</sup>/<sub>2</sub>"D x 2 <sup>1</sup>/<sub>2</sub>"H (127 x 64 x 64mm) Suggested Lock Price does not include lock. Shown with a single profile cylinder and multi point lock. Our trim is compatible with most multipoint hardware. EMLS337B 1.095 Bronze - Polished, Light Antique, Dark Antique SINGLE CYLINDER HEROIC PULL & TREE ROLLER LATCH ENTRY WAY LOCK SET **Exterior Side** Heroic Door Pull Left or Right 5 <sup>1</sup>/<sub>2</sub>"W x 3"D x 19"H (140 x 76 x 483mm) Cylinder Collar and Cover 3 <sup>1</sup>/<sub>4</sub>"Dia. x <sup>3</sup>/<sub>4</sub>"D (83 x 19mm) **Interior Side** Back Plate 2 <sup>3</sup>/<sub>4</sub>"W x <sup>3</sup>/<sub>8</sub>"D x 19 <sup>1</sup>/<sub>2</sub>"H (70 x 10 x 495mm) Left or Right Tree Pull 2 <sup>3</sup>/<sub>4</sub>"W x 2 <sup>1</sup>/<sub>4</sub>"D x 8 <sup>1</sup>/<sub>2</sub>"H (70 x 57 x 216mm) Medallion 1 <sup>1</sup>/<sub>2</sub>"Dia. x <sup>1</sup>/<sub>4</sub>"D (38 x 6mm) Locks Included Mortise Roller Latch Keyed Cylinder with Deadbolt Bronze - Polished, Light Antique, Dark Antique EHLS346B 4,288

## ENTRY (MAY DOOD LADDIA DE

 $CALL \; \text{FOR QUANTITY} \;$ CONTRACT PRICING

| ENTRY WAY DOOR HA | ARDWARE  | Product<br>Code | Retail<br>Price (\$) |
|-------------------|--|-----------------|----------------------|
|                   | SINGLE CYLINDER HEROIC PULL WITH ROLLER LATCH ENTRY WAY<br>LOCK SET         Exterior Side         Heroic Door Pull Left or Right 5 ½"W x 3"D x 19"H (140 x 76 x<br>483mm)         Rose for keyed cylinder 3 ¾" Dia x ¾"D (83 x 10mm) (shown with<br>cylinder cover)         Interior Side         Heroic Door Pull Left or Right 5 ½"W x 3"D x 19"H (140 x 76 x<br>483mm)         Turn Piece ¾"W x 1 ¾"D x 1 ½"W x 3"D x 19"H (140 x 76 x<br>483mm)         Locks Included         Mortise Roller Latch         Keyed Cylinder with Deadbolt         Cylinder cover available upon request and at no charge if ordered<br>with trim. |                 |                      |
|                   | Bronze - Polished, Light Antique, Dark Antique   | EHRS888B        | 6,209                |
|                   | HEROIC DOOR PULL<br>Door Pull 5 <sup>1</sup> / <sub>2</sub> "W x 3"D x 19"H <i>(140 x 76 x 483mm)</i> (left shown)   |                 |                      |
|                   | Left: Bronze - Polished, Light Antique, Dark Antique   | DR5800B         | 2,773                |
|                   | Right:         Bronze - Polished, Light Antique, Dark Antique  | DR9000B         | 2,773                |

## Call for quantity contract pricing

## ENTRY WAY DOOR HARDWARE

| ENTRY WAY DOOF | RHARDWARE  | Product<br>Code | Retail<br>Price (\$) |
|----------------|--|-----------------|----------------------|
|                | <ul> <li>SINGLE CYLINDER ROSE DEADBOLT AND TURN PIECE ENTRY WAY LOCK SET</li> <li>Exterior Side Rose for Keyed Cylinder 3 ¼"Dia. x ¾"D (83 x 10mm) (shown with cylinder cover) </li> <li>Interior Side Rose for Turn Piece 3 ¼"Dia. x ¾"D (83 x 10mm) Turn Piece ¾"W x 1 ¾"D x 1 ½"H (19 x 44 x 38mm) </li> <li>Lock Included Keyed Cylinder with Deadbolt Cylinder cover available upon request and at no charge if ordered with trim.</li></ul>  |                 |                      |
|                | Bronze - Polished, Light Antique, Dark Antique   | EDS617B         | 458                  |
|                | SINGLE CYLINDER DEADBOLT & ENTRY WAY KNOB LOCK SET         Exterior Side         Knob 2 ½"Dia. x 2 ½"D (64 x 64mm)         Rose for Knob 3 ¼"Dia. x ¾"D (83 x 10mm)         Rose for Keyed Cylinder 3 ¼"Dia. x ¾"D (83 x 10mm)         Interior Side         Knob 2 ½"Dia. x 2 ½"D (64 x 64mm)         Rose for Knob 3 ¼"Dia. x ¾"D (83 x 10mm)         Rose for Knob 3 ¼"Dia. x ¾"D (83 x 10mm)         Rose for Turn Piece 3 ¼"Dia. x ¾"D (83 x 10mm)         Turn Piece 3 ¼"Dia. x ¾"D (83 x 10mm)         Turn Piece 3 ¼"Dia. x ¾"D (83 x 10mm)         Lock Included         Keyed Cylinder with Deadbolt         Tubular Latch         Cylinder cover available upon request and at no charge if ordered with trim.                  |                 |                      |
|                | Bronze - Polished, Light Antique, Dark Antique   | EDKS427B        | 1,273                |
|                | SINGLE CYLINDER DEADBOLT & LEVER ENTRY WAY LOCK SETExterior SideBack Plate 3"W x $3'_8$ "D x 7"H (76 x 10 x 178mm)Left or Right Lever 5"W x 2 $\frac{1}{2}$ "D x 2 $\frac{1}{2}$ "H (127 x 64 x 64mm)Rose for Keyed Cylinder 3 $\frac{1}{4}$ "Dia. x $\frac{3}{8}$ "D (83 x 10mm)Interior SideBack Plate 3"W x $\frac{3}{8}$ "D x 7"H (76 x 10 x 178mm)Left or Right Lever 5"W x 2 $\frac{1}{2}$ "D x 2 $\frac{1}{2}$ "H (127 x 64 x 64mm)Turn Piece $\frac{3}{4}$ "W x 1 $\frac{3}{4}$ "D x 1 $\frac{1}{2}$ "H (19 x 44 x 38mm)Rose for Turn Piece 3 $\frac{1}{4}$ "Dia. x $\frac{3}{8}$ "D (83 x 10mm)Lock includedKeyed Cylinder with DeadboltTubular LatchCylinder cover available upon request and at no charge if ordered with trim. |                 |                      |
|                |  |                 |                      |

### CALL FOR QUANTITY CONTRACT PRICING

| PRIVACY & PASSA | AGE WAY DOOR HARDWARE  | CONTRACT PRI |                      |  |
|-----------------|--|--------------|----------------------|--|
|                 |  | Code         | Retail<br>Price (\$) |  |
|                 | PRIVACY LEVER LOCK SETExterior SideBack Plate $2 \frac{3}{4}$ "W x $\frac{3}{8}$ "D x 11 $\frac{1}{4}$ "H (70 x 10 x 286mm)Left or Right Lever 5"W x 2 $\frac{1}{2}$ "D x 2 $\frac{1}{2}$ "H (127 x 64 x 64mm)Emergency release trimInterior SideBack Plate 2 $\frac{3}{4}$ "W x $\frac{3}{8}$ "D x 11 $\frac{1}{4}$ "H (70 x 10 x 286mm)Left or Right Lever 5"W x 2 $\frac{1}{2}$ "D x 2 $\frac{1}{2}$ "H (127 x 64 x 64mm)Turn Piece $\frac{3}{4}$ "W x 1 $\frac{3}{4}$ "D x 1 $\frac{1}{2}$ "H (19 x 44 x 38mm)LockWe recommend Accurate Privacy Mortise. Please call for current price |              |                      |  |
|                 | Bronze - Polished, Light Antique, Dark Antique   | PRLS338B     | 1,302                |  |
|                 | PRIVACY KNOB LOCK SETExterior SideBack Plate $2 \frac{3}{4}$ "W x $\frac{3}{8}$ "D x 11 $\frac{1}{4}$ "H (70 x 10 x 286mm)Knob 2 $\frac{1}{2}$ "Dia. x 2 $\frac{1}{2}$ "D (64 x 64mm)Emergency release trimInterior SideBack Plate 2 $\frac{3}{4}$ "W x $\frac{3}{8}$ "D x 11 $\frac{1}{4}$ "H (70 x 10 x 286mm)Knob 2 $\frac{1}{2}$ "Dia. x 2 $\frac{1}{2}$ "D (64 x 64mm)Turn Piece $\frac{3}{4}$ "W x 1 $\frac{3}{4}$ "D x 1 $\frac{1}{2}$ "H (19 x 44 x 38mm)LockWe recommend Accurate Privacy Mortise. Please call for current price  |              |                      |  |
|                 | Bronze - Polished, Light Antique, Dark Antique   | PRKS553B     | 1,165                |  |
|                 | PRIVACY DEADBOLT SET         Exterior Side         1 Emergency release trim         Interior Side         1 Rose 3 ¼"Dia. x ¾"D (83 x 10mm)         1 Turn Piece ¾"W x 1 ¾"D x 1 ½"H (19 x 44 x 38mm)         Locks Included         Deadbolt         Emergency Release Key  |              |                      |  |
|                 |  |              |                      |  |

CALL FOR QUANTITY CONTRACT PRICING

|                 |   | CONTRACT        | I PRICING            |
|-----------------|---|-----------------|----------------------|
| PKIVACY & PASSA | GE WAY DOOR HARDWARE  | Product<br>Code | Retail<br>Price (\$) |
|                 | PASSAGE WAY KNOB SET<br>Exterior/Interior<br>2 Roses 3 ¼"Dia. x ¾"D (83 x 10mm)<br>2 Knobs 2 ½"Dia. x 2 ½"D (64 x 64mm)<br>Lock Included<br>Tubular Latch<br>(Privacy Tubular available)  |                 |                      |
|                 | Bronze - Polished, Light Antique, Dark Antique  | PKS447B         | 815                  |
|                 | PASSAGE WAY LEVER SET<br>Exterior/Interior<br>2 Back Plates 3"W x <sup>3</sup> / <sub>8</sub> "D x 7"H (76 x 10 x 178mm)<br>A Left and Right Lever 5"W x 2 <sup>1</sup> / <sub>2</sub> "D x 2 <sup>1</sup> / <sub>2</sub> "H (127 x 64 x 64mm)<br>Lock Included<br>Tubular Latch<br>(Privacy Tubular available) |                 |                      |
|                 | Bronze - Polished, Light Antique, Dark Antique  | PLS122B         | 1,035                |

### CALL FOR QUANTITY CONTRACT PRICING

|   | IADDWADE  | MONI ODERATIONAL  | CONTRACT        |                      |
|---|---|---|-----------------|----------------------|
|   | TAKDWAKL -  | - NON-OPERATIONAL   | Product<br>Code | Retail<br>Price (\$) |
|   |   | LATCH DUMMY<br>x ¾"D x 19 ½"H (70 x 10 x 495mm)<br>Pull 2 ¾"W x 2 ¼"D x 8 ½"H (70 x 57 x 216mm) |                 |                      |
| 1. 1. 1. 1. 1. 1. 1. 1. 1. 1. 1. 1. 1. 1  | Left:   | Bronze - Polished, Light Antique, Dark Antique  | DUET150B        | 1,034                |
|   | Right:  | Bronze - Polished, Light Antique, Dark Antique  | DUET170B        | 1,034                |
|   |   |   |                 |                      |
|   | Left:   | Bronze - Polished, Light Antique, Dark Antique  | DUEL300B        | 561                  |
| A CONTRACTOR OF | Right:         ENTRY WAY KNOB DU         1 Back Plate 2 ¾"W         1 Knob 2 ½"Dia. x 2 | x ¾"D x 11 ¼"H (70 x 10 x 286mm)  | DUEL640B        | 561                  |
|   |   | Bronze - Polished, Light Antique, Dark Antique  | DUEK250B        | 490                  |

## $CALL \; \text{FOR QUANTITY} \;$

### 7 14 MAY DOOD HADDWADE NON ODEDATIONAL

CONTRACT PRICING

| DUMMY DOOR F   | IARDWARE -   | - NON-OPERATIONAL   | Product<br>Code | Retail<br>Price (\$) |
|--|--|---|-----------------|----------------------|
| Contraction of the second seco |  | <b>D</b> имму<br><sup>%</sup> "D x 7"H (76 x 10 x 178mm)<br>r 5"W x 2 <sup>1</sup> / <sub>2</sub> "D x 2 <sup>1</sup> / <sub>2</sub> "H (127 x 64 x 64mm) |                 |                      |
|  | Left:  | Bronze - Polished, Light Antique, Dark Antique  | DUPL237B        | 495                  |
|  | Right:   | Bronze - Polished, Light Antique, Dark Antique  | DUPL666B        | 495                  |
|  | PASSAGE WAY KNOB<br>1 Rose 3 ¼"Dia. x ¾<br>1 Knob 2 ½"Dia. x 2   | "D (83 x 10mm)  |                 |                      |
|  |  | Bronze - Polished, Light Antique, Dark Antique  | DUPK445B        | 385                  |
| Contraction of the second  |  | MY<br>x ¾"D x 11 ¼"H (70 x 10 x 286mm)<br>r 5"W x 2 ½"D x 2 ½"H (127 x 64 x 64mm)   |                 |                      |
|  | Left:  | Bronze - Polished, Light Antique, Dark Antique  | DURL643B        | 561                  |
|  | Right:   | Bronze - Polished, Light Antique, Dark Antique  | DURL728B        | 561                  |
| Contraction of the second seco | PRIVACY KNOB DUMM<br>1 Back Plate 2 <sup>3</sup> / <sub>4</sub> "W<br>1 Knob 2 <sup>1</sup> / <sub>2</sub> "Dia. x 2 | x ¾"D x 11 ¼"H (70 x 10 x 286mm)  |                 |                      |
|  |  | Bronze - Polished, Light Antique, Dark Antique  | DURK327B        | 490                  |

## CABINET PULLS

## PLANT STVLES

| PLANT STYLES |  |  | Product<br>Code | Retail<br>Price (\$) |
|--------------|--|--|-----------------|----------------------|
|              | Hedgerow Tree Pull   |  |                 |                      |
|              | 2 ¾"W x 2"D x 8 ½"H (70 x 5  | 1 x 216mm)                                     |                 |                      |
|              | Left:  | Bronze - Polished, Light Antique, Dark Antique | 5033B           | 445                  |
| ×.           | Right:   | Bronze - Polished, Light Antique, Dark Antique | 5287B           | 445                  |
|              | HEDGEROW BRANCH PULL<br>5"W x ¾"D x ¾"H (127 x 19 x                                  | 19mm)  |                 |                      |
|              |  | Bronze - Polished, Light Antique, Dark Antique | 1900B           | 105                  |
|              | Hedgerow Half Round Pull<br>1 <sup>1</sup> /4"W x 1"D x 1 <sup>3</sup> /4"H (44 x 2. |  |                 |                      |
|              |  | Bronze - Polished, Light Antique, Dark Antique | 1800B           | 62                   |
|              | HEDGEROW ROUND PULL<br>1 <sup>3</sup> / <sub>4</sub> "Dia. x 1"H (44 x 25mm)         |  |                 |                      |
|              |  | Bronze - Polished, Light Antique, Dark Antique | 1700B           | 67                   |

# TTTTT

# FINISHES

# ORDERING

## WARRANTY

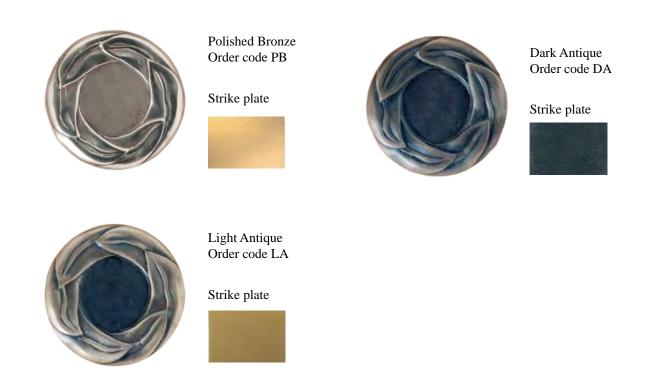
# SAFETY

## November 2022

## FINISHES

## Oil Rubbed Bronze

This is a hand rubbed oil finish which will change over time allowing each piece to develop its own unique patina.



## Stainless Steel - Morphic and Ergo only

We offer 2 finishes polished-beaded and brushed. Through out the Ergo section of the catalogue you will see the polished- beaded finish. These pieces have both shinny and frosted or beaded areas, we typically frost the scoops and channels of an Ergo piece and leave the raised areas shinny and we make this artistic call. We also have a new brushed steel finish which you will see on all of our Morphic pieces.



Hot Patina Bronze - Custom order These finishes are hot patinas that react uniquely with each piece so that no two items will be the same. The colors will change over time in a manner determined by the local environmental conditions. To help prolong the life of the patina the pieces are finished with a clear lacquer which may slow the color change but not stop it.



ıВ

## HOW TO ORDER

With the many options offered by our range and the variety of possible door configurations it is important to identify precisely the pieces you wish to order.

## Product Code & Fíníshes

Our work is cast in either silicon bronze or 316 stainless steel. The contemporary collections, Morphic and Ergo can be ordered in either alloy and both alloys are rust resistant and suitable for interior or exterior use. Our other collections are cast only in bronze but some items can be nickel plated which offers a similar appearance to stainless steel.

Pieces cast in bronze are most typically finished with a light or dark patina and then are oil-rubbed. Hot patinas are a custom option for bronze and are best suited for interior applications.

Stainless steel pieces are typically finished in a satin brushed finish or in a contrasting 2-tone polished and brushed finish which is how many of the Ergo pieces are shown. Stainless steel can also be powder coated to add a touch of color and this is shown in many of the Morphic pieces.

The letter B is used to denote bronze and S is used for stainless steel. The prefix denotes type of function for examples ELS stands for entry way lever set and PLS stands for passageway lever set. The numbers following the prefix are the item code.

## Door Thickness

It is important that we know the thickness of the door as this determines the length of the spindle and screws supplied with your order. We cater for industry standards of  $1\frac{3}{8}$ ,  $1\frac{3}{4}$ " and 2".

## Door Backset

The backset is the distance between the edge of the door and the center of the lever, knob or lock and determine the lock or latch we include with your order. Standard backsets offered by lock manufacturers are typically 2<sup>3</sup>/<sub>8</sub>,2<sup>3</sup>/<sub>4</sub>,3. It is possible to order custom locks with backsets up to 5".

## Door Handing and Swing

Any door can be described quite correctly as either right-handed or left handed depending on which side of it one is facing. It will also swing inwards or outwards. Many of our pieces come in right and left-hand versions, use interior and exterior elements, and take locks with latches for either inward or outward swings. Not surprisingly, therefore, opportunities for ordering errors abound so please use the guidelines below!

Take your viewpoint from the outside of the door, for example outside the bathroom door or outside the entry way door.

A right-hand door has the hinges on the right, a left-hand door has the hinges on the left. A door that swings away from you is considered normal, one that swings towards you is called a Reverse Bevel.

If you are ordering a number of identical pieces use multiple order lines if they have different handing and/or swing descriptions.

Even if you are ordering for a door that has no lock or latch as with a dummy trim, we still need to know the handing of the door to determine whether we send you a right lever and back plate or left lever and back plate.

The diagram on the bottom of next page illustrates the handing and swing terminology.

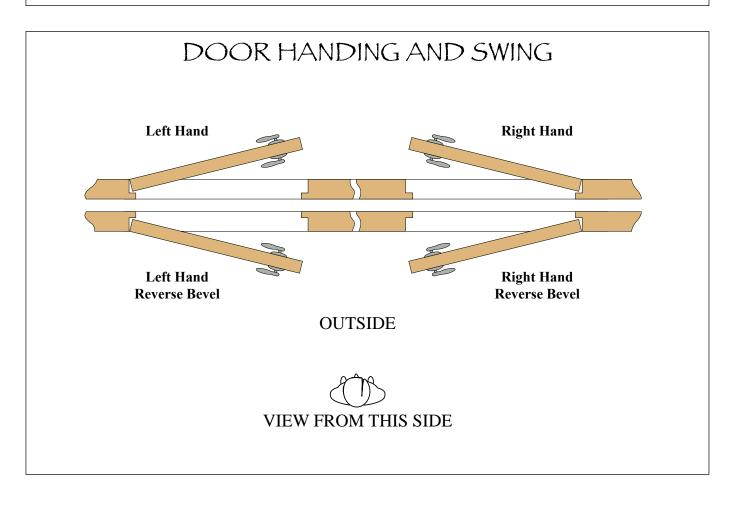
## Pricing

Our prices do not include freight charges, handling charges or the cost of insuring the product during transportation to you. We reserve the right to change our prices.

## Where to Order Please call or email us.

### LOCK OPTIONS AND AVAILABLE BACKSETS **Tubular Latch Privacy Mortise Enry Way Mortise Lock** Lock and Latch Cylinder Port Turn Piece Hub Available backsets: 2<sup>3</sup>/<sub>8</sub>", 3", 4" or 5<sup>1</sup>/<sub>8</sub>" Lever or Knob **Tubular Deadbolt** Hub Thumb Latch Hub Available backsets: 2 1/2" or 2 3/4" Available backsets: Available backsets: 2<sup>3</sup>/<sub>8</sub>", 3", 4" or 5<sup>1</sup>/<sub>8</sub>" 2<sup>1</sup>/<sub>2</sub>", 2<sup>3</sup>/<sub>4</sub>", 3<sup>3</sup>/<sub>4</sub>", 5" or 6"

When ordering you will also need to specify thickness of door and handing.



www.martinpierce.com

## SAMPLE ORDER FORM

| Purchase Orde  | r No.:           | 345           |                 |                  |   | Order D   | ate: | Janu               | ary 2022           |
|--|------------------|---------------|-----------------|------------------|---|---|------|--------------------|--------------------|
| Bill to:AAA ArchitectsABC Storage231 Pine Close # D.Unit 5 Bare Walls St.Los Angles, CA 90016Del Mar, CA 90034 |                  |               |                 |                  |   |   |      |                    |                    |
| 101.   | 23 345<br>acy Fa | 5 4536<br>Iwn | 101.            |                  |   |   |      |                    |                    |
| Product code   | Finish code      | Style         | Door<br>hand    | Reverse<br>bevel | Backset -<br>2 <sup>3</sup> / <sub>8</sub> ", 2 <sup>3</sup> / <sub>4</sub> " or 3" | Door<br>thickness<br>1 <sup>3</sup> / <sub>8</sub> ", 1 <sup>3</sup> / <sub>4</sub> " or 2" | Qty  | Unit price<br>(\$) | Line total<br>(\$) |
| PLS369B  | LA               | Willow        | Left<br>Right 🔲 |                  | 2 <sup>3</sup> / <sub>4</sub> "   | 2"  | 2    | 980                | 1,960              |
| PLS369B  | LA               | Willow        | Left<br>Right M | Ľ                | 2 <sup>3</sup> / <sub>4</sub> "   | 2"  | 3    | 980                | 2,940              |
|  |                  |               | Left<br>Right   |                  |   |   |      |                    |                    |

|         |    |        |                 |   | ,                               |    |   | (1) |             |
|---------|----|--------|-----------------|---|---------------------------------|----|---|-----|-------------|
| PLS369B | LA | Willow | Left<br>Right   |   | 2 <sup>3</sup> / <sub>4</sub> " | 2" | 2 | 980 | 1,960       |
| PLS369B | LA | Willow | Left<br>Right 🗹 | ð | 2 <sup>3</sup> / <sub>4</sub> " | 2" | 3 | 980 | 2,940       |
|         |    |        | Left<br>Right   |   |                                 |    |   |     |             |
|         |    |        | Left<br>Right   |   |                                 |    |   |     |             |
|         |    |        | Left<br>Right   |   |                                 |    |   |     |             |
|         |    |        | Left<br>Right   |   |                                 |    |   |     |             |
|         |    |        | Left<br>Right   |   |                                 |    |   |     |             |
|         |    |        | Left<br>Right   |   |                                 |    |   |     |             |
|         |    |        | Left<br>Right   |   |                                 |    |   |     |             |
|         |    |        | Left<br>Right   |   |                                 |    |   |     |             |
|         |    |        | Left<br>Right   |   |                                 |    |   |     |             |
|         |    |        | Left<br>Right   |   |                                 |    |   |     |             |
|         |    |        | Left<br>Right   |   |                                 |    |   |     |             |
|         |    |        | Left<br>Right   |   |                                 |    |   |     |             |
|         |    |        | Left<br>Right   |   |                                 |    |   |     |             |
|         |    |        | Left<br>Right   |   |                                 |    |   |     |             |
|         |    |        | Left<br>Right   |   |                                 |    |   |     |             |
|         |    |        | Left<br>Right   |   |                                 |    |   |     |             |
|         |    |        |                 |   |                                 |    |   |     | Grand total |

All prices are EX-WORKS Martin Pierce Hardware's location in Los Angeles and do not include California sales tax or any local state taxes that may apply.

## PRODUCT CARE

## Warranty for Door Hardware

Martin Pierce Hardware stands behind all of its bronze and stainless steel products with a lifetime guarantee on materials and workmanship. Internal mechanisms including locks, latches, fasteners supplied by Martin Pierce Hardware but manufactured by others are guaranteed for one year from the date of purchase. Finishes are not covered by this warranty, please refer to care instructions below for useful notes on cleaning bronze and steel

Martin Pierce Hardware will not assume liability for any labor charges regarding the removal or reinstallation of its products; nor will we cover any freight, postage, or handling expense related to the product. Damages caused by accident, misuse, abuse, or improper installation are not covered by this warranty

## Care and Cleaning

Bronze and steel are both naturally weather resistant requiring little maintenance and are simple to care for. Our castings are made with 85% recycled metal and are made in the USA right here in Los Angeles. Our stainless steel products are available in 304 stainless steel which has excellent corrosion resistance and upon request, in 316 stainless steel which is ideal for coastal areas as it is more resistant to corrosion from salt.

Bronze is an alloy made from copper, manganese and silicon and it will oxidize over time as it ages. Each piece will oxidize in its own way thereby creating a unique piece. The sun, wind, air, sea air and even the oils in your hand will all play their part in the way our hardware changes over time. These effects are naturally occurring and add character and maturity to each piece.

Cleaning all surfaces with a mild soap, water, and a non-abrasive cloth will help the hardware age gracefully. We recommend against the use of any cleaning agents that contain abrasives or chemicals as these may discolor or corrode the piece.

Our brushed stainless steel castings can be cleaned with a lint free or microfiber cloth and a stainless steel cleaner that should be applied in the same direction as the grain of the brushed surface. For polished surfaces the cleaner should be applied in a circular non directional pattern.

## Individuality - Truly Hand-Crafted

Our hardware is made to order and each piece is "chased" or "cleaned" by hand, as a result no two pieces are identical. This individuality makes each piece a truly unique work of art. Please read our chapter "The Process" to learn more about how we make our hardware by hand.

## Fíníshes, hot and cold patínas

Our hardware is available in a limited number of finishes which include some cold and hot patinas. All of these finishes will change over time giving each piece it's own unique patina. There is no lacquer, cleaner or wax that can stop this natural process.



Martín Píerce Hardware Inc. 5433 W.Washington Blvd, Los Angeles, CA 90016 Tel: 323 939 5929 Email: info@martinpierce.com

www.martinpierce.com